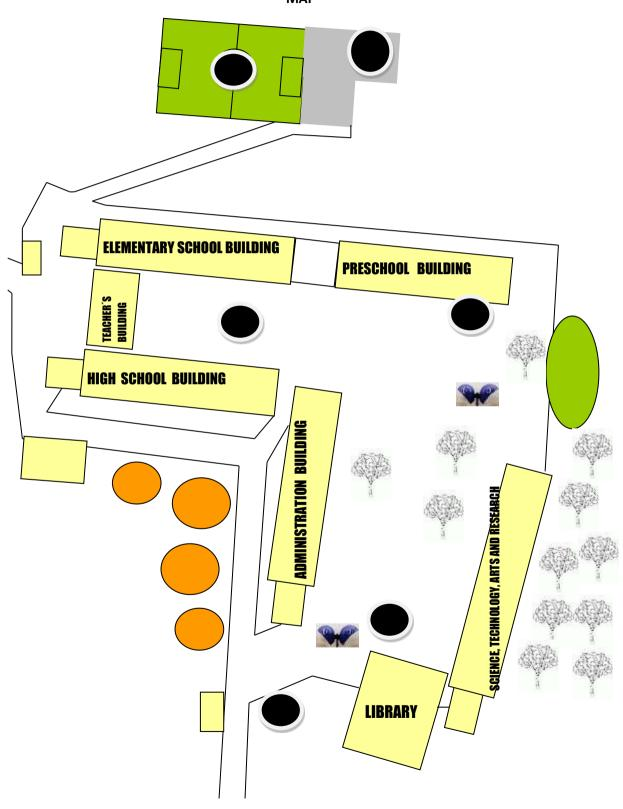


# José Miguel Awards 2020 Logo Design Contest









TOPIC: Scavenger Hunt	DATE:
<b>OVERARCHING GOAL:</b> Students will be able to understand the global meaning of the messages, based on the relationship between explicit and implicit information.	PERIOD: 3  COURSE: 4 <sup>th</sup> – 5 <sup>th</sup>
GROUP:	TEACHED:



	SCAVENCER.  SCHUNT
1.	Watch the video about Logo design contest 2017
2.	Record a video that relates the classroom project and write the message
3.	Students must take two pictures of animals. (pets and savage)  What animals are these?
4.	What kind of animals can you identify on the trees, near to the technology block?  Write at least two.
5.	Go to the high school building and look for the institutional values and write them.
6.	Ask the question to a partner.
•	What's your name?
•	What's your last name?
•	What is your phone number?

**7.** Complete the next sentence with the verb to be. "We \_\_\_\_\_ studying at the Jose Miguel School"

8.	Complete the sentence with the personal pronoun.	
	love the Jose Miguel de Restrepo y Puerta school because is our second home.	
9.	There is a famous fruit tree near the library, take a picture of its root.	
	The fruit that grows from this tree:	
10.	Go to the backing of the festival 2018 and identify and write the five elements to design the logo:	
	a	
	b	
	c d	
	e	
11	Search the names of your teachers	
. I.	DEALCH HE HALLES OF VOUL TEACHELS	

Search the names of your teachers.

V	G	Q	J	С	Α	R	М	Е	N
Н	М	Α	R	Т	Н	Α	М	K	T
0	Т	Υ	Z	G	F	Ν	R	0	S
S	В	Α	L	М	Е	R	В	0	Ε
Р	G	U	1	L	L	Е	R	М	0
M	Α	R	1	Α	L	Е	Е	D	Χ
Q	D	D	٧	В	L	Х	D	K	K
M	Α	G	Е	L	Р	L	F	K	Н
D	0	0	Υ	М	s	1	s	Т	D
G	Р	Υ	С	N	Α	N	K	U	w

## Recommendations:

- Write the answers in English.
- Be respectful of all other participants, be courteous to the people of the playing area.
- Play honestly. (do not copy from other teams)
- Bring the indispensable materials. (dictionaries, phones, pencils)
- Everyone must comply with the rules given by the teachers.
- Take care of your personal belongings and school supplies.
- Forbidden to buy in the cafeteria or eat during the activity.
- Be careful with some areas of the school because it can cause accidents.



TOPIC: Scavenger Hunt	DATE:
<b>OVERARCHING GOAL:</b> Students will be able to understand the global meaning of the messages, based on the relationship between explicit and implicit information.	PERIOD: 3
GROUP:	COURSE: 6 <sup>th</sup> – 7 <sup>th</sup> TEACHER:



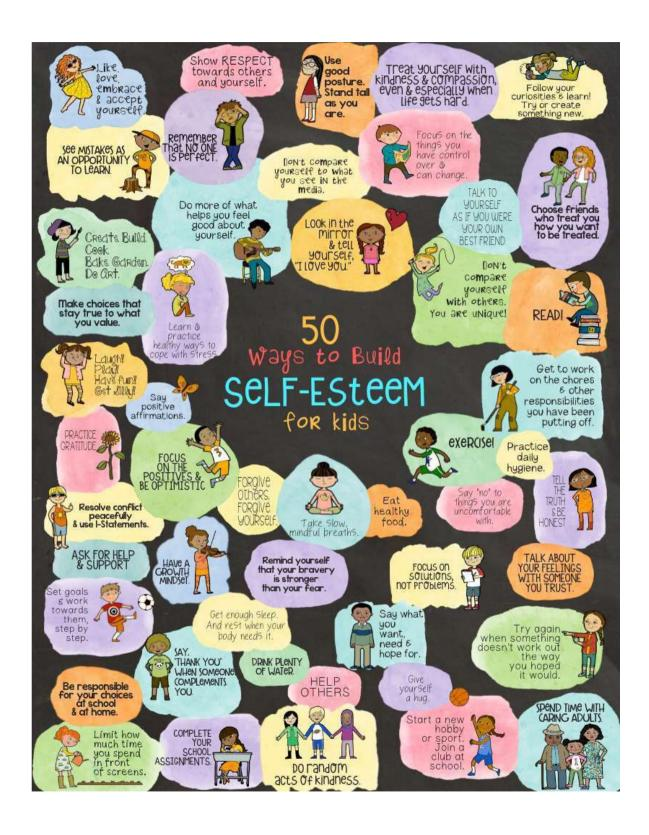
# 1. Fill in the registration of the team (score 10 points)

Name of the team:	Group:
Positive characteristic that identify our team:	
Names and last names:	
a	
b	:
C	
d	
e	
2. Select one of the students to go to consult the s festival – year 2015 -2016. (score: 10 points)	slogan of de English Song
You Can consult in:	
nttps://englishconexionambiente.jimdo.com/municipal-english	n-song-festivals/
Write the slogan and translate it.	

3.	Look for a black poster on the third floor (elementary Building) and write some of the ways to build self Esteem for kids. Write the meaning too (score: 10 points)
4.	Near the English classrooms, there are some acrostics about <u>self-esteem.</u> write the acrostic and explain it with your own words.  Score (10 points)
5.	There are some black posters near the photocopy center, select between 5 and 10 ideas and make a creative poster with the title :
	WAYS TO BUILD " <b>SELF-ESTEEM"</b> FOR YOUNG PEOPLE. (Score: 10 points)

6. One of the winner songs in last ESF was "THINKING OUT". original singer?					
7.	This school emphasize in 5 values. (	Go to the boards and look which ones build a coherent sentence with one of			
	Values:	Sentence:			
8.	8. You have two homes  Look for the complete message around one of the English classrooms and write the complete idea. Then write an explanation about that message. (10 points).				
9.	Your body and your thoughts				
	You will find several ideas to make a collage, (near the second floor's cafeteria) be very creative to do it (10 points)				
10	. How many trees are there between th	ne elementary building and the sport field?			
	(10 points)				

## **Appendix**

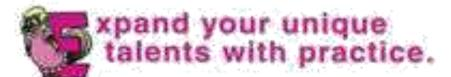




ducate yourself to make good choices.

earn to respect yourself and others, too.





tay safe — stay away from egangs, alcohol, and other drugs.

hink before you act — you can be a problem solver.

arn the respect of your family by acting responsibly.

veryone makes mistakes — don't stop trying.

wake the best of who you are — your dreams will come true!

Say daily to remind yourself awesomenes onthin

Avoid comparing yourself to others.

woon & cannot control. Focus your energy on the things you can

REMIND

THINGS.

Practice Gratitude

Give thanks for at least 3 things everyday.

Choose optimism. look for the brighter side of things & see the CUP as half full

Learn & practice thin Mindful breathing is a

Use good posture. (or sit) AS YOU

Respect Other Showing Complete your School assignments, even when you don't want to (because it's too "boring" or "doesn't matter" too hard."). Feeling dood can be found in getting things done.

When things don't go your way or the unexpected happens, det ifferent approach

Ask for No one can go it alone.

Say what you want need & hope for.

Takk about your

feelings with

someone you

tRUSE

Read for fun Read for relaxation Read for Read for YOU YOURSELF THAT YOU CAN DO TOUGH Turn off screens Minimize time spent on social media. Do not base your self-worth on the click of a "like".

FOLLOW YOUR CURIOSITIES

Get moving 8 EXERCISE daily! Your body will thank you by releasing natural feel-good chemicals.

FORM connections & relationships With Caring Adults.

random acts of kindness

50+ Ways to Build SCLF-EStCCM

for young people

healthy ways

Reflect on what is important to you &

Then make choices that are in alignment.

Surround yourself with supportive friends who treat you the way you want to be treated

have fun! Get Sillu

EAT HEALTHY FOOD.

Complete chores assignments & other responsibilities you have been putting off

Give

yourself

a hug.

Talk to yourself like you would to care about

FOCUS ON SOLUTIONS **INSTEAD OF** PROBLEMS.

your bravery than your fear.

Remind

yourself that

Learn how to resolve conflict eacefully. Use I Statements. And if you need help doing such, ask for help.

Remind YOURSELF NO ONE IS perfect

Forgive others AND your self. Remember we are human and all

CREate.

Take responsibility your choices Get enough Sleep And rest when your body

Set goals for yourself a work towards them,

Help others.

Look in the mirror & tell yourself, "I LOVE YOU."

Embrace & accept ALL of you.
This includes your
imperfections &
vulnerabilities.

DRINK WATER.

Build. Cook Tell the truth s Bake. Garden. be honest Do ARt. even wher it's hard to

Set your BOUNDARIES

what you are ok & not ok with) & Stick with it. Know when to

peer pressure.

See mistakes as opportunities to learn, grow & get second chances.

When someone gives you a say, Thank you

step into your power & feel good about

BE YOUR own Best Friend

achievements hopes

Practice dally hygiene.
Bathe regularly,
brush & floss you
teeth, trim your
nalls, wash your hands

Treat yourself with kindness and compassion, even and especially when life gets hard.

> Trust yourself.

Do the next right thing.

photoshopped. Don nplare yourSelf to wh you see in the media.



TOPIC: Scavenger Hunt	DATE:
<b>OVERARCHING GOAL:</b> Students will be able to produce medium length texts making recommendations or suggestions related to situations of academic, social, or personal interest.	PERIOD: 3  COURSE: 8 <sup>th</sup> – 9 <sup>th</sup>
GROUP:	TEACHER:



# 1. Fill in the registration of the team (5 points)

Name of the team:	Group:
Positive characteristic that identify our tea	m:
Names and La	ast Names:
2. What is the meaning of the colors in t	

**3.** Look for the logo of the "English Song Festival - 2018" and explain with your words the content? *(8 points)* 

4. Wall	k around the school and answer the next questions (8 points)
How mai	ny blocks does our institution have?
How is c	alled each one?
There is a	famous fruit tree near the library, take a picture of its leaves. 5 points
The	fruit that grows from this tree:
Locate th	e vision and mission of the school and answer the questions. 5 points
	Where are they located?
	What does it promote into the students?

	make	e a tracking about the English	hconexionambiente.jimdo.com/_and songs that have been performanced, name of the songs and singers
<b>9.</b> W	ould y	you like to participate in the next	English Song Festival?
Yes <u>.</u>		No Why? <u>(<b>7 pc</b></u>	<u>vints)</u>

10. In the following soup of letter there are 12 values, find six that belong to our institution.
(15 points)

#### VALUES OF OUR INSTITUTION

M	R	S	Ε	Ţ	Υ	С	С	R	٧	В	Р	Ţ	0	S	٧
Ρ	Ε	0	L	L	Υ	0	Z	E	M	1	Ε	S	D	E	Р
Ε	S	L	U	I	U	M	Α	S	L	S	Α	٧	Α	P	Ε
F	Р	1	1	R	Ε	M	В	P	T	Ν	С	C	Z	P	0
N	0	D	G	K	J	I	Q	Ε	F	J	Ε	1	Ε	R	G
Н	Ν	Α	T	В	Υ	T	Υ	C	S	E	D	Q	Z	0	Ε
M	S	R	T	J	Ε	M	D	T	Ε	T	J	L	M	0	Q
В	I	1	M	S	Ε	Ε	Ε	1	T	S	R	U	Х	L	0
F	В	T	С	K	S	N	S	Ε	U	G	Χ	D	Н	L	J
1	1	Υ	Α	Y	Е	T	T	U	K	Υ	Υ	Ε	В	S	U
Z	L	X	1	T	0	L	Ε	R	Α	N	C	E	G	S	Α
1	Т	Q	1	Α	F	L	0	Y	Α	L	T	Υ	Ε	S	F
K	Υ	P	R	U	D	E	Ν	C	Ε	W	Ε	Α	K	Α	С
S	0	L	1	D	Α	R	1	T	Υ	M	F	S	Ε	٧	Χ
F	R	1	Ε	N	D	S	Н	I	P	S	L	0	٧	Ε	1
Н	0	N	Ε	S	T	Υ	D	X	D	X	U	Χ	С	L	1

11. Answer this riddle: What belongs to you, but other people use it more than you? (3 points)

# Some recommendations to take into account:

- Avoid playing or running in the halls.
- It is not allowed to play, chat, listen to music, make or receive phone calls.
- Be careful with the irons around the school
- It is forbidden to talk with students from other groups or with strange people.
- Forbidden to buy in the store or eat during the activity.
- Take care of your personal belongings and school supplies.



C.

TOPIC: Scavenger Hunt	DATE:
<b>OVERARCHING GOAL:</b> Students will be able to identify opinions of the author in oral and written texts related to his/her school environment using prior knowledge related to the topic as well as the structure of the text.	PERIOD: 3
phot knowledge related to the topic do well do the established of the text.	COURSE: 10 <sup>th</sup> - 11 <sup>th</sup>
GROUP:	TEACHER:



1. Video a team member making an interview a teacher or another person about	
Gender Equality showed in our school. (It should have length 2 minutes)	
Send the video to Comité Central -Comité Logistico on facebook. (Instantly) 10 points	
2. Locate the vision and mission of the school. 5 points	
Where are they located?	
What does it promote into the students?	
3. There is a famous fruit tree near the library. 5 points	
The fruit that grows from this tree:	
4. In the Elementary school building, there is a machine driven by the force of the wind. It is called 10 points	
Could you explain how does it work?	
5. How many trees are there between high school building and elementary school building?  3 points	
<ul><li>3 points</li><li>6. Go to the English web page and write the three animals that appear on the principal banner.</li></ul>	
Go to the English web page and write the three animals that appear on the principal banner.  10 points	
Go to the English web page and write the three animals that appear on the principal banner.  10 points	
6. Go to the English web page and write the three animals that appear on the principal banner.  10 points  Explain why are they over there? Discuss in group and write the reasons.	
6. Go to the English web page and write the three animals that appear on the principal banner.  10 points	

(Solve th										
		<u>kin</u>	ds c	of (	<u> Lole</u>	om	<u>biar</u>	1 tr	<u>'ees</u>	
	G A I	= ı u	DE	c w	В١	<b>√</b>	z x	W	PINO	
		H X C							ROBLE	
		ZVF							MANZANO	
		XXD							HAYA	
		MBG AHO							EUCALIPTO CASTAO	
		v n o							ARAUCARIA	
		zru							CHICAL	
		A N J				-			GUAYACAN	
		<b>ИВМ</b>							NOGAL	
	X E (	оот	то	A F	E F	< В	A ⊨	M		
	A F	G R C	R Y	N J	X E	E B	LL	G		
		ков								
		HYC				N		0		
	1 5 F	<sup>7</sup> G B	FB	Δ Δ						
	them from v		he sch er you	nool a	nd cla	assif	y ther		pleasant and unpleasant UNPLEASANT	sounds. (yo
	them from v	whereve	he sch er you	nool a	nd cla	assif	y ther			sounds. (yo
	them from v	whereve	he sch er you	nool a	nd cla	assif	y ther			sounds. (yo
	them from v	whereve	he sch er you	nool a	nd cla	assif	y ther			sounds. (you
	them from v	whereve	he sch er you	nool a	nd cla	assif	y ther			sounds. (yo
	them from v	whereve	he sch er you	nool a	nd cla	assif	y ther			sounds. (yo
identify t	them from v	PLEAS	he sch er you	are)	nd cla	assif	y ther			sounds. (yo
identify t	them from v	PLEAS	he sch er you	are)	nd cla	assif	y ther			sounds. (yo
identify t	them from v	PLEAS	he sch er you	are)	nd cla	assif	y ther			sounds. (yo
identify t	them from v	PLEAS	he sch er you	are)	nd cla	assif	y ther			sounds. (yo
identify t	them from v	PLEAS	he sch er you	are)	nd cla	assif	y ther			sounds. (yo
identify t	them from v	PLEAS	he sch er you	are)	nd cla	assif	y ther			sounds. (yo
identify t	polluted the	PLEAS e unple	he scher you	sounces	ds?	er: /	y ther	e very	UNPLEASANT	eet, You can
identify t	polluted the	PLEAS e unple	he scher you  SANT  asant  guess	sound	ds?	er: /	y ther	e very	UNPLEASANT	eet, You can
identify t	polluted the	PLEAS e unple	he scher you  SANT  asant  guess	sounces	ds?	er: /	y ther	e very	UNPLEASANT	eet, You can
identify the identification of the id	polluted the	PLEAS e unple	asant guess	sound	ds?	er: I wn a	move	e very	UNPLEASANT   fast but I don't have feyet I'm not a machinev	eet, You can
identify to the identification	polluted the pollu	PLEAS e unple	asant guess	sound	ds?	er: I wn a	move	e very	UNPLEASANT	eet, You can what am I?
identify the identification of the id	polluted the pollu	PLEAS e unple	asant guess	sound	ds?	er: I wn a	move	e very	UNPLEASANT   fast but I don't have feyet I'm not a machinev	eet, You can what am I?

<ul><li>When? _</li></ul>	e was Shakespeare b		ernet. <b>5 points</b>
Write three titles	-		
-			
•		swer this riddle: You ans	wer me, but I never ask you a
question. What	t am I? 3 points		
			ael Jackson, identify and classify
	values that observe in	<u> </u>	
N°	Values	Anti-values	
1			
2			
3 4			
3			
2 3 4 5	e of two good leaders	that appear on the video.	
2 3 4 5 Write the name		that appear on the video.	
2 3 4 5 Write the name	_	that appear on the video.	
2 3 4 5 Write the name		that appear on the video.	
2 3 4 5 Write the name	<u> </u>	that appear on the video.	
2 3 4 5 Write the name	<u> </u>	that appear on the video.	
2 3 4 5 Write the name	<u> </u>	that appear on the video.	
2 3 4 5 Write the name	<u> </u>	that appear on the video.	
2 3 4 5 Write the name	<u> </u>	that appear on the video.	
2 3 4 5 Write the name	<u> </u>	that appear on the video.	
2 3 4 5 Write the name	<u> </u>	that appear on the video.	

### **Recommendations:**

- Write the answers in English.
- Be respectful of all other participants, be courteous to the people of the playing area.
- Play honestly. (do not copy from other teams)
- Bring the indispensable materials. (dictionaries, phones, pencils)
- Everyone must comply with the rules given by the teachers.
- Take care of your personal belongings and school supplies.
- Forbidden to buy in the cafeteria or eat during the activity.
- Be careful with some areas of the school because it can cause accidents.